Installation and operation manual



INFINITEPLAY









DESCRIPTION

- Remote & Wi-Fi app for ANDROID device (smartphone & tablet)

The InfinitePlay app allows residents to view the visitor from the comfort of their own property or even from the garden.

InfinitePlay app facilitates audio and video calls from the entrance panel directly to a smartphone or tablet.

It has the option to view video camera images, control actuators, open doors and call other devices on the system.

If you enable the remote connection you'll be able to use all the video intercom functions anywhere the world with your smartphone.

A complete Infiniteplay KIT and wi-fi modem are required to operate the

For the remote connection the video intercom system must have an internet connection and your mobile device must have a data plan.

CAUTION:

For remote connection with VPN technology is necessary a system software 4.4.6 or above

CONFIGURATION APP IN Wi-Fi:

To begin the configuration the InfinitePlay system must be running (test one call from outdoor unit to indoor unit refer to diagram at pag. 7).

- Verify the cable CAT5 connection between InfinitePlay server Z6001 port n°5 and your home wi-fi router (ex. Netgear DGN 2200)
- Open your smartphone iOS
- 3) Connect your Smartphone to the correct home wireless network
- Open the GOOGLE PLAY STORE from your smartphone and download your InfiinitePlay app (the name is INFINITEPLAY)



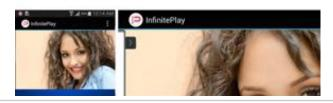






Tutte le funzioni videocitofoniche comodamente sul tuo smartphone o tablet

ALTRE INFO







- Open your new app and read the account wizard information on your smartphone and press NEXT
- 6) Now you need to insert your ID Infiniteplay account number of your internal device InfinitePlay . (Ex. standard account for KIT VILLA is ID 010000100) You can read your account via setup android app on NEXT 7" device.
- 7) The internal InfinitePlay device shall receive a new message with 5 digit CODE, please insert this code on your smartphone and wait for a complete configuration.



Now your smartphone is ready to work with your InfinitePlay system .

Try to OPEN YOUR GATE !!!


Try a call from the out door unit !!!!

If the Smartphone not ringing please check your configuration in IP SETUP from your internal unit .

- -Open IP SETUP
- -Digit your password 000000
- -Press the buttons n°4 VIDEO DOOR PHONE
- -Select VIDEO DOOR PHONE VISIBILITY select your smartphone INTERNAL (id code 0100000101)

Select INTERCOM GROUPS select your smartphone (id code 0100000101 under ENTRANCE)

-Press SAVE on the top screen









Now you can try a INTERCOM CALL with your internal unit NEXT 7"



Please configure by setup push buttons your information:

FRIENDLY NAME (ex. Mario's Phone)

and your RINGTONE (ex. Alarm)







VPN CONFIGURATION FOR REMOTE CONTROL:

(FOLLOW THIS PROCEDURE AFTER CONFIGURED AND VERIFIED YOUR APP IN WI-FI MODE)

The remote function of the InfintiePlay application is based on VPN technology.

The InfinitePlay application will guide the user on the process of configuration of the VPN.

Before proceed with the configuration of the remote connection please ensure that:

a) The remote function is enabled on your InfinitePlay server (Z6001 or Z600F). Contact your electricall installer or infiniteplay support in order to compile this step.

C □ 192.168.104.1/index.php

InfinitePlay
Web Interface
Outside 4 is versione 3.1

Note:

Agriculaments

P station

Impostitions of risks

SP Devices

| Parcetable | Parceta

Press the push button REMOTE and enable this fuction.

Check that your connection is TRUE



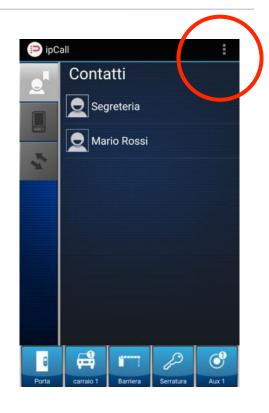


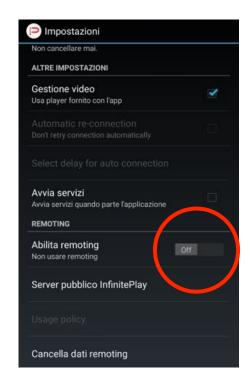


Now open the settings on InfinitePlay IPCALL app and enable the remoting function on your phone. (switch ON the control «Enable Remoting»)

Now from your Smartphone close your Wi-Fi and connect your device to internet using 3G/4G connection data $\,$

The app InfinitePlay now work in 3G-4G.



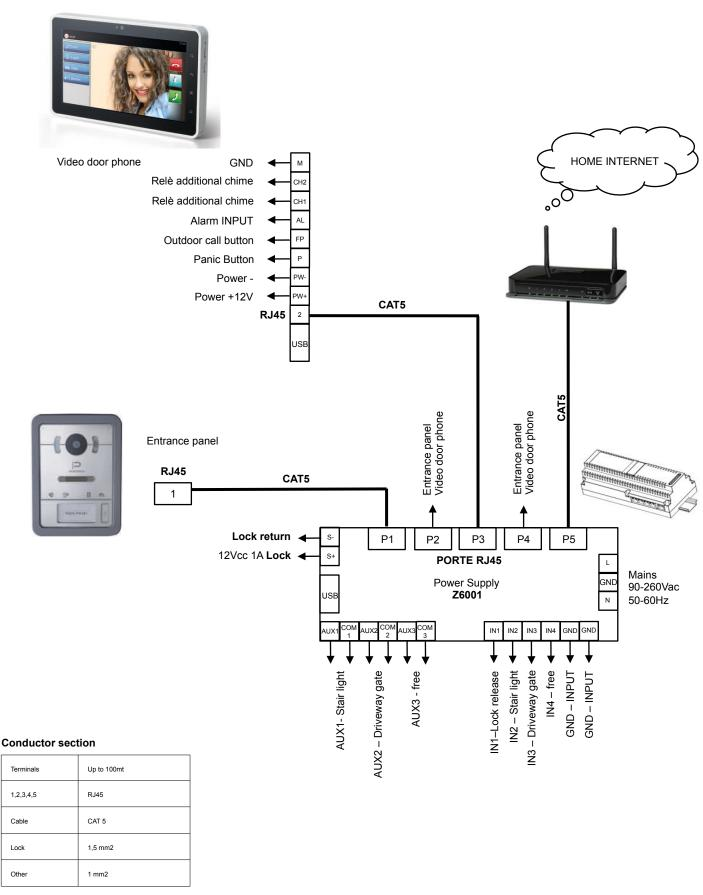








SINGLE RESIDENCE SYSTEM WITH 7" VIDEO DOOR PHONE AND ONE AUDIO-VIDEO ENTRANCE PANEL





InfinitePlay S.r.I.

Via A.Ferrero 9 35133 Padova ITALY Tel. 0422 350680 Fax. 0422 446958 www.infiniteplay.com

